

SA8301398 [Side Kick Seat, Gray Fabric]


Instruction Guide

Tools Needed:

1/2" Wrench (2) 9/16" Wrenches 7/32" Allen Wrench Utility Knife


Parts Included:

- A. Floor Bracket
- B. Magnum Buddy Seat
- C. Support Bracket
- D. Instruction Guide
- E. Washers & Nuts



- 1. Remove OE armrest from bracket (make sure to leave seat belt)
- 2. Remove nuts and washers from factory seat bolts at floor








3. Install (A) Magnum Buddy Seat floor bracket on 2 factory seat bolts. Secure with (E) flat washer and locking nuts



SA8301398 [Side Kick Seat, Gray Fabric]

Instruction Guide

4. Install (B) seat and (C) support bracket with (E) bolts provided



- 5. Adjust floor support and seat to customer satisfaction
- 6. Tighten all bolts

